Printing to the plotter From Publisher

¢	Publication6 - Publisher
Info	New
New	
Open	Search for online templates
Save	Suggested searches: Personal Design Sets Labels Event Paper Business Cards
Save As	FEATURED BUILT-IN
Print	
Share Export	
Close	
Account	
Options	Blank 8.5 x 11" Blank 11 x 8.5" More Blank Page Sizes
	We don't have any featured templates right now. You can use the search box to find a specific template.

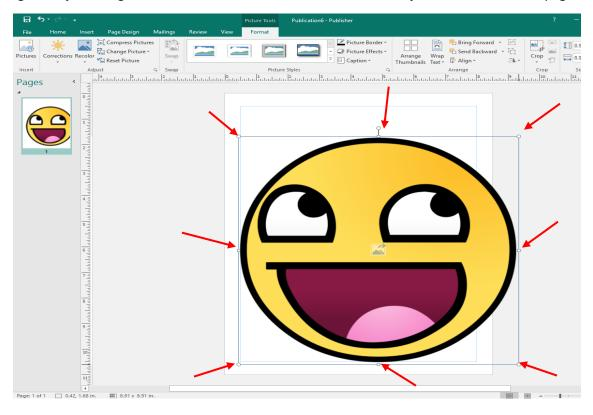
Open Publisher and choose an existing file to open, or choose a blank page.

On the Page Design tab, click the size button to open the drop down menu. Choose a built in page size, or one of the customizing buttons at the bottom.

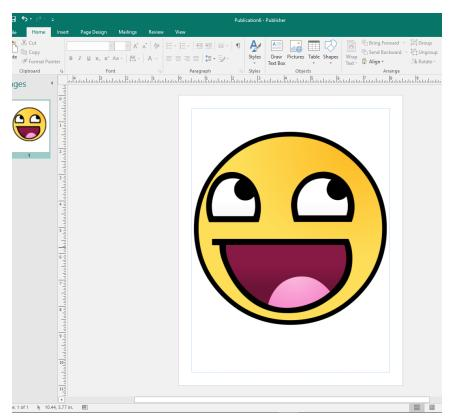
		_				- Publisher						
File Home	Insert Page I argins Orientation Page Setup	Size Gui	Align To Align To Guides	View Delete Move Rename	Apex Concourse Median	Aspect Equity Metro	Schemes	Black & Flow Module		Civic Foundry Office	Aa Fonts	Apply Bac Image - Page B
Pages	ataalaada ataalaada ataalaada ahada	Built-In Built-In Control Cont	Letter (Portrait 8:268 × 11" A 3 (Portrait) 11,693 × 16535" A 4 (Portrait) 8:268 × 11,693" A 5 (Portrait) 8:268 × 11,693" B 4 (Portrait) 9:853 × 13.208" B 5 (Portrait) 9:853 × 13.208" Executive (Portrait) 8:5 × 10" Letter (Portrait) 8:5 × 11" Tabloid (Portrait) 11 × 17" Hug-n New Page Size)	Cus	stom s			Lata Rate			

Please return to Service Desk

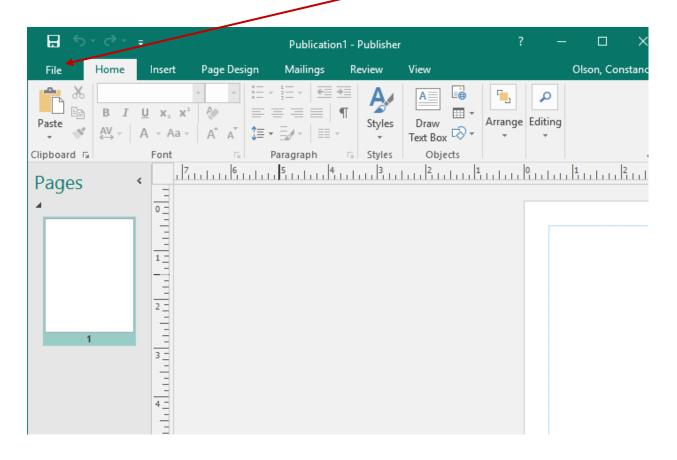
Using the object sizing handles, increase or decrease the size of the object to fit the selected page size.

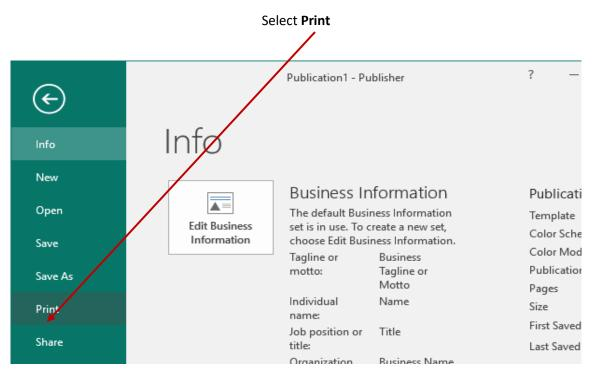


Object resized to fit page and is ready to print.



To print select File





Please return to Service Desk

Click on the printer drop down menu. For the plotter chose **qp07L00plt** then click the **Print** button.

